2018-2022 PROGRESS IN CAPITOL VIEW







Residential Units Source: 2021 Oklahoma County Tax Assessor



39% Owner-Occupied **61%** Non Owner-Occupied Source: 2021 Oklahoma County Tax Assessor

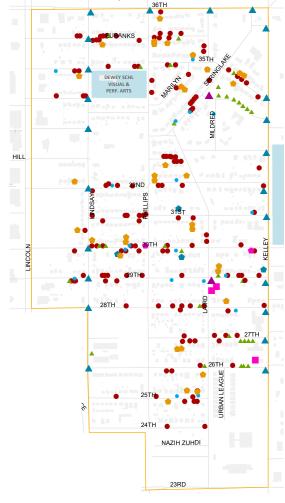


\$70,312 Average SF Residential Source: 2021 Oklahoma County Tax Assessor



\$26,583 Median Household Income 1 Source: 2020 ACS 5-Year Estimates

11,685 Employees within 1 mile radius Source: Greater OKC Chamber of Commerce



SNI Neighborhood Projects

- 🔺 New Signage 23
- Neighborhood Projects 3
- Public Art Underway 2
- Housing Rehab 35
- New Affordable Housing 4
- Safe and Tidy Program 2
 Hazardous Tree Removal -
- Hazardous Tree Removal 146
 Hazardous Tree Assessment 18
- Hazardous Tree Assessment 18
 Tree Planting 32
 Mobile Pet Vaccination Clinic
 Personal and Neighborhood Safety Workshop
 Legacy of Love: Family Estate Planning Workshop
 Tree and Landscape Workshop
 Housing and Legal Workshop
 After School and Summer Programs

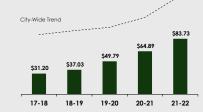
SNI Partner Projects

Rebuilding Together Projects - 26 Catholic Heart Work Camp Projects - 7 Monthly OKC Mobile Market



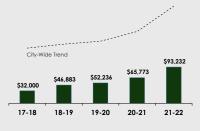


Investment Dollars July 2018 - June 2022 Source: City of OKC Permits & City of OKC Accounting



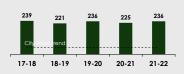
Avg Sales Price Per Sq Ft Source: Oklahoma County Tax Assessor

Median List Price Per Sq Ft for OKC: \$149 Source: Realtor.com June 2022



Average Home Sales Price Source: Oklahoma County Tax Assessor Median Sales Price for OKC: \$250,000

Source: Realtor.com June 2022

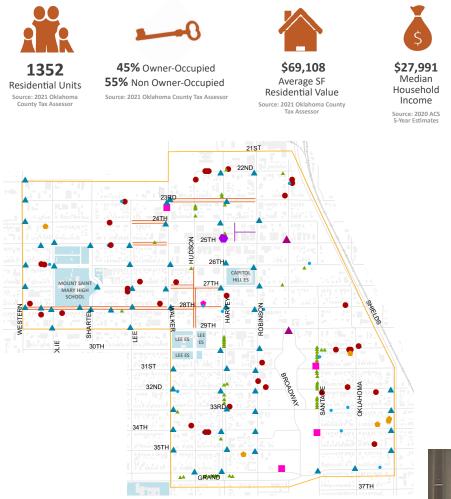


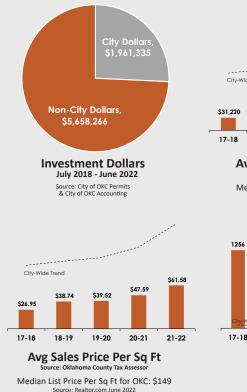
Crime Incidents Source: OKC Police Department

Average for OKC: 50 Per Sq Mile Source: Neighborhoodscout.com June 2022

2018-2022 PROGRESS IN CAPITOL HILL



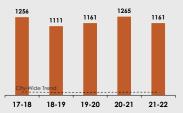




City-Wide Trend \$84,802 \$58,241 \$42,954 \$38,030 21-22 18-19 19-20 20-21

Average Home Sales Price Source: Oklahoma County Tax Assesso

Median Sales Price for OKC: \$250,000 Source: Realtor.com June 2022



Crime Incidents Source: OKC Police Department

Average for OKC: 50 Per Sq Mile Source: Neighborhoodscout.com June 2022

3,297 Employees within 1 mile radius rce: Greater OKC Chamber of Commerce



SNI Neighborhood Projects

New Signage - 64 Neighborhood Projects - 4 Public Art - 2 Housing Rehab - 6 ٠ Safe and Tidy Program - 1 Hazardous Tree Removal - 38 Hazardous Tree Assessment - 16 Tree Planting - 61 New Plaza -New Alley New Sidewalk Mobile Pet Vaccination Clinic Personal and Neighborhood Safety Workshop Legacy of Love: Family Estate Planning Workshop Tree and Landscape Workshop Housing and Legal Workshop After School and Summer Programs

SNI Partner Projects

Rebuilding Together Projects - 12 Catholic Heart Work Camp Projects - 8 OKC Parks Oliver Park Tree Planting - 51 Monthly OKC Mobile Market





2020-2022 PROGRESS IN METRO PARK









44% Owner-Occupied 56% Non Owner-Occupied Source: 2021 Oklahoma County Tax Assessor



Average SF

Residential

Source: 2021 Oklahoma County Tax Assessor



Household

Income

Source: 2020 ACS 5-Year Estimates

11.821

Employees within 1 mile radius Source: Greater OKC Chamber of Commerce

SNI Neighborhood Projects Program

- New Signage 1
- Neighborhood Projects 1
- Public Art - Underway - 1
- ٠ Housing Rehab - 5
- Safe and Tidy Program 2 ٠
- Hazardous Tree Removal - 20
- Hazardous Tree Assessment - 17

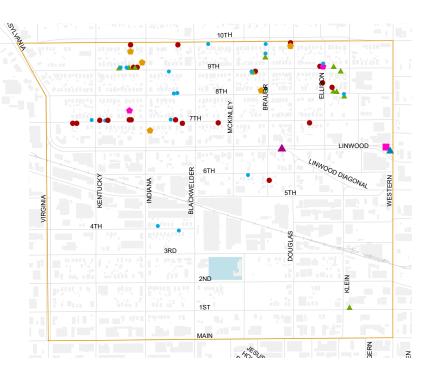
Tree Planting - 11 Mobile Pet Vaccination Clinic Personal and Neighborhood Safety Workshop Legacy of Love: Family Estate Planning Workshop Tree and Landscape Workshop Housing and Legal Workshop After School and Summer Programs

SNI Partner Projects

NACOK Volunteer Clean-Up Monthly OKC Mobile Market





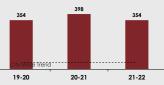




Median List Price Per Sq Ft for OKC: \$149 Source: Realtor.com June 2022



Median Sales Price for OKC: \$250,000



Source: Neighborhoodscout.com June 2022