







GROUP C OPEN HOUSE SATURDAY, DECEMBER 17, 2022

## PURPOSE OF THE PROJECT



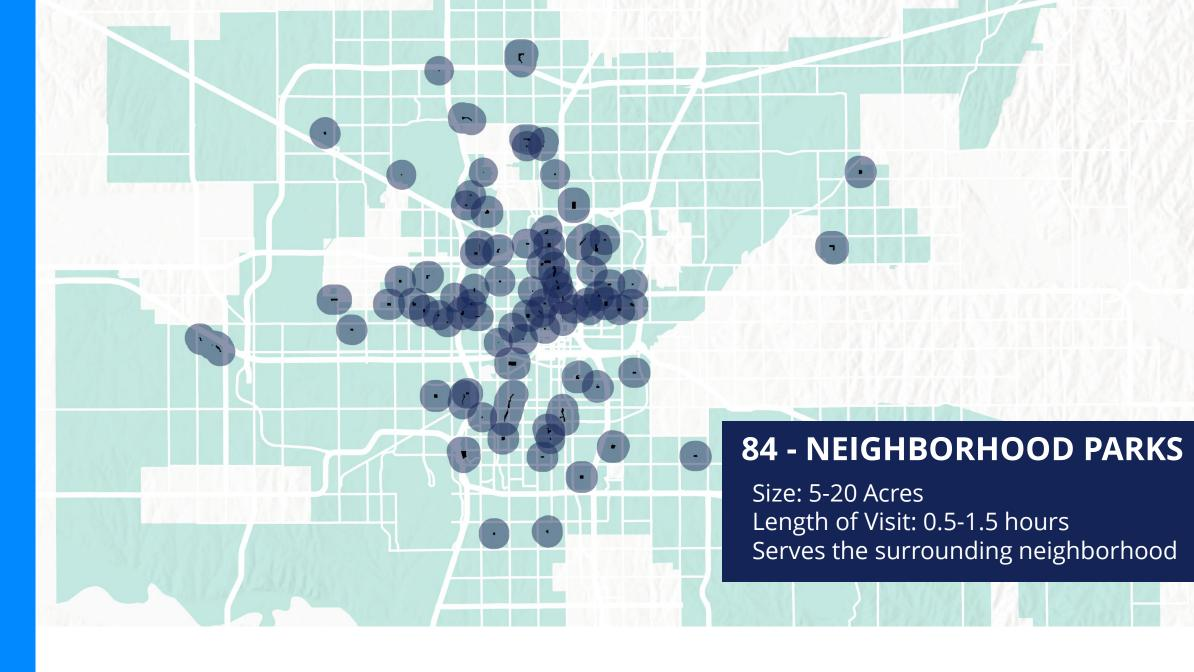
Assess and prioritize current and future opportunities of each park based on current conditions, accessibility, community input, and potential expansion needs.

"Upgrade every municipal neighborhood and community park outside of the central business district. Such improvements shall be based on need and neighborhood feedback that comes from neighborhood meetings." -MAPS 4 Resolution





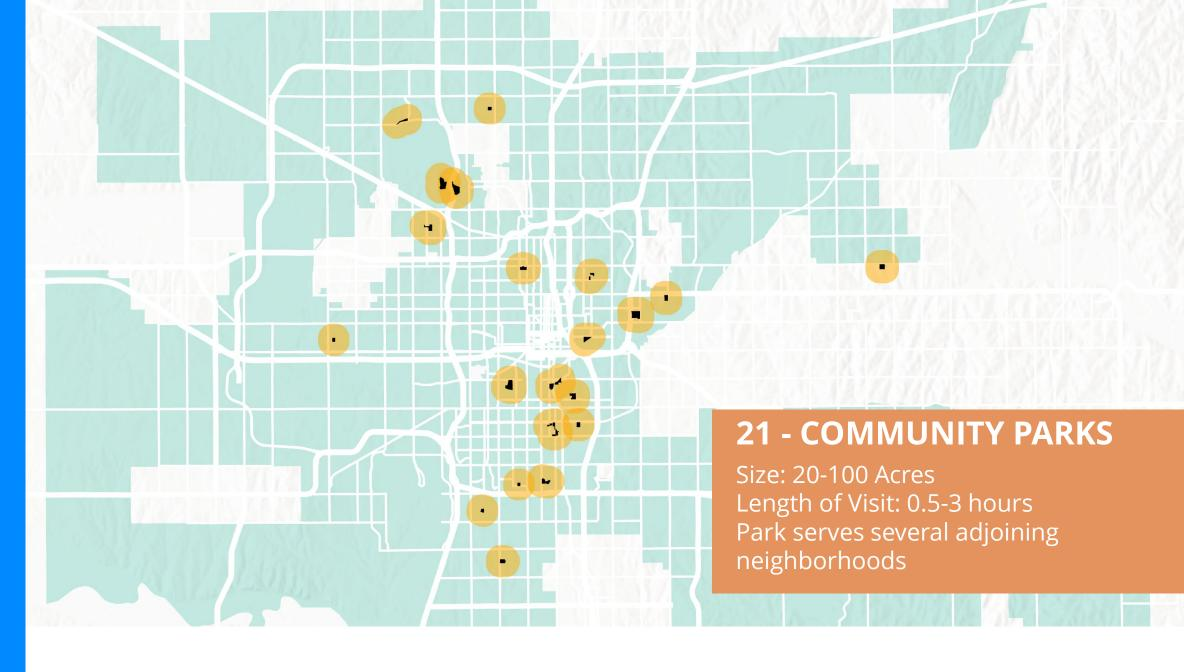


















## PROJECT OVERVIEW



#### **Current Phase**

**PHASE 1:** Park, Facilities, and Recreation Services Inventory and Needs Assessment



**PHASE 2:** Park Amenities Recommendations



**PHASE 3:** Master Plan Development



**PHASE 4:** Master Plan Review and Approval







# OPEN HOUSE PARK GROUPS





Park Group H

H.C. Schilling Park (C)

Manuel Perez Park (C)

Mackleman Park

McCracken Park

Draper Park (Capitol Hill) (C)

Frank Hathaway Park (C)

Bob Akers Park



#### Park Group A

- E. B. Jeffrey Park
- Geraldine Park Grant Corbin Park
- Greens Tot-Lot
- Harlow Park
- Harvest Hills Park
- J. Brayden Black Park
- Jack W. Cornett Park
- Lakeshore Estates Park
- Lela Park
- Meadowbrook Park
- North Oklahoma City Rotary Park (C)
- Pat Murphy Park (C)
- Saint Clair Park
- Stars and Stripes Park (C)

#### Park Group B

- Berta Faye Rex Quail Creek Park
- Britton Park
- Burton/Britton Park
- Dolphin Wharton Park
- E. W. Perry Park
- Guilchester Park
- Hefner Park (NW Optimist) (C)
- L.D. Lacy Park
- Louis A. Macklanburg Park (C)
- Mayview Park
- North Highland Park
- Pied Piper Park
- Redlands Park
- Tinsley Park
- Woodland Park

### Park Group C

- Booker T. Washington Park (C)
- Creston Hills Park
- Daniel J. Diggs Park (C)
- Edwards Park (C) Glen Ellyn Park
- Harden Park
- Hiram Park
- John F. Kennedy Park
- McMechan Park
- McNabb Park
- Minnis Lake View Park (C)
- Nichols Court Park
- Northeast Center (C)

#### Park Group D

- Belle Isle Park
- Denniston Park
- Flower Garden Park
- Girvin Park
- Highley Park
- Luther Dulaney Park
- Mark Twain Park
- Mayfair Park
- McKinley Park
- Pilot Center Reed Park
- Smitty Park
- Swatek Park

#### Park Group E

- Alice Harn Park
- Crown Heights Park Douglas Park
- Edgemere Park
- Goodholm Park
- Memorial Park (C)
- Military Park
- Perle Mesta Park Red Andrews Park
- Sparrow Park
- William Fremont Harn Park
- Winans Park

#### Park Group F Park Group G

- Brookwood Park
- E.M. Sellers Park (C)
- Lorraine Thomas Park

William O. Lytle Park

Tulsa Park

Woodrun Park

Zurline Park

- Melrose Park (C)
- Merrel Medley Park (C) May Park
- Siler Park Mike Dover Park
  - Syl Goldman Park

Youngs Park

Lippert Park

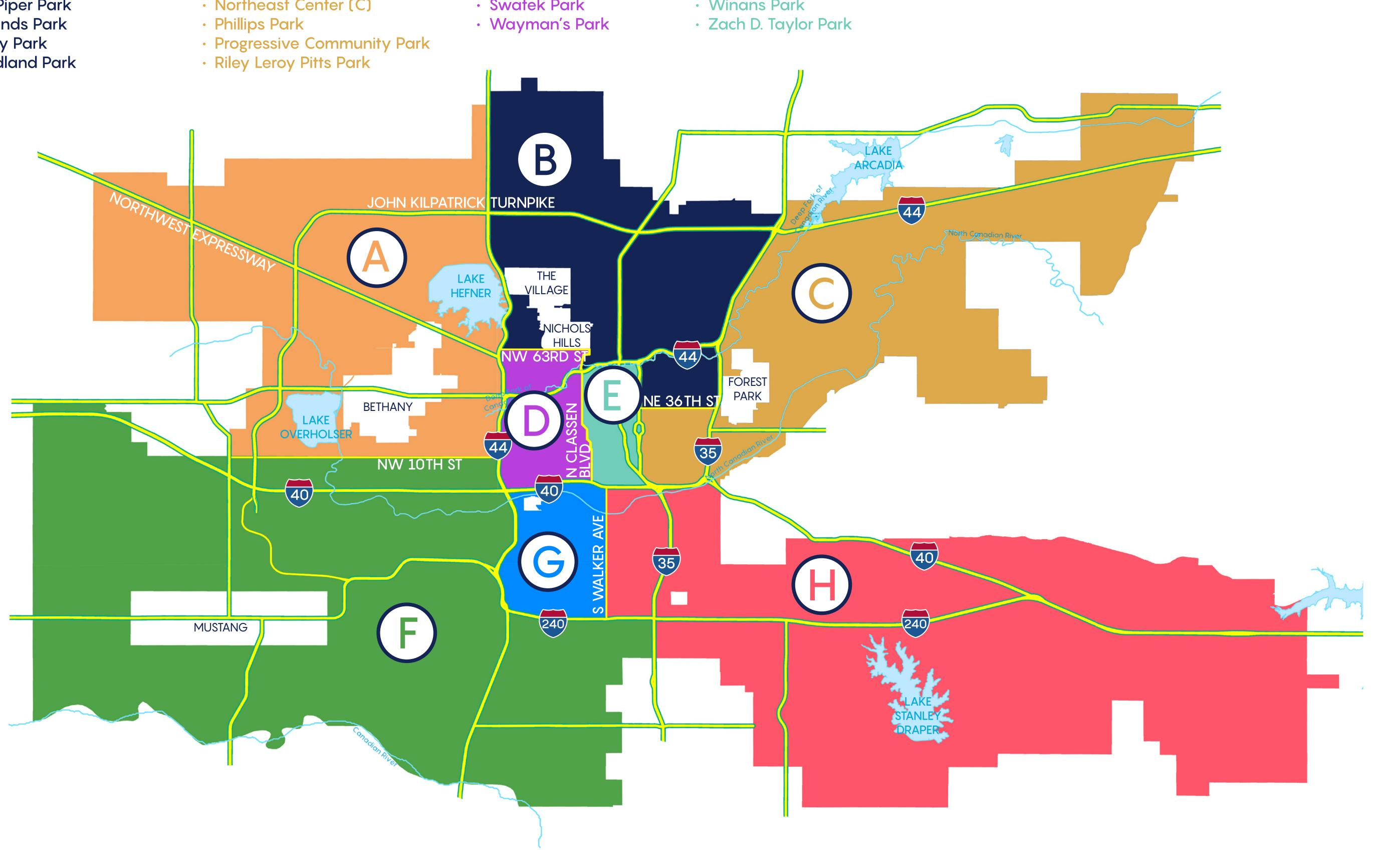
Brock Park

• Elm Grove Park

Hosea Vinyard Park

- South Rotary Park (C) Oliver Park
- Taylor Park (C) Rotary Playground Park

  - Shallowbrook Park Southern Oaks Park (C)
  - Top O' the Town Park

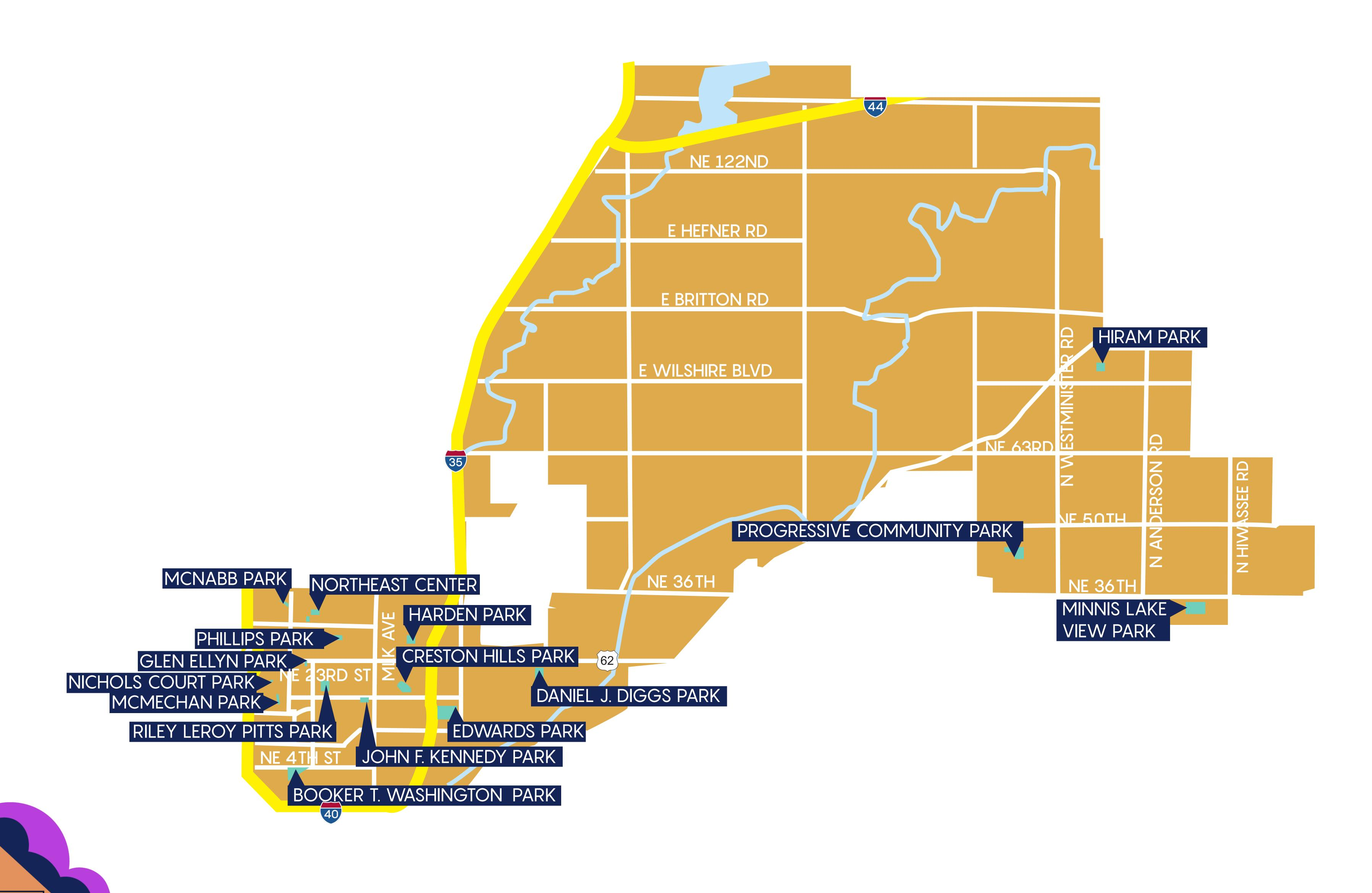


# GROUP C PARKS









# PARKS EVALUATION CRITERIA











# GRADING/PRIORITY 2



## Critical, Immediate Action Need


- Correct Safety Hazard
- · Stop Accelerated Deterioration
- Return Facility/System to
   Operational Status

## Potentially Critical (if not corrected)

- · If not corrected expeditiously, will become critical soon
- · If not corrected will require actions as listed in the F Grading/Priority 1 Category

## **Necessary But Not Yet Critical**

 Require appropriate attention to preclude predictable deterioration and associated damage or higher replacement costs



# GRADING/PRIORITY 4



# GRADING/PRIORITY 5

## Recommended

- Repair To Finishes/Aesthetic
   Standards
- Improvements Not Needed For Most Basic Functioning of the Facility

## Early in Life Cycle

- Functioning Properly
- Improvements are not currently needed



# WHAT IS A NEIGHBORHOOD PARK?

Neighborhood parks serve the informal recreation needs of residents within walking distance of their homes. The size of a typical neighborhood park can be up to 20 acres in size.

Amenities in a neighborhood park may include the following:

















# WHAT IS A COMMUNITY PARK?

Community parks are larger than neighborhood parks and serve several adjoining neighborhoods, attracting residents from a relatively large area. They allow for group activities, and offer recreation opportunities not feasible or desirable at the neighborhood level. The size of a typical community park can range from 20 - 100 acres.

In addition to the typical neighborhood park amenities, community park amenities may include the following:



Spray Grounds









**Botanical/ Community** Gardens









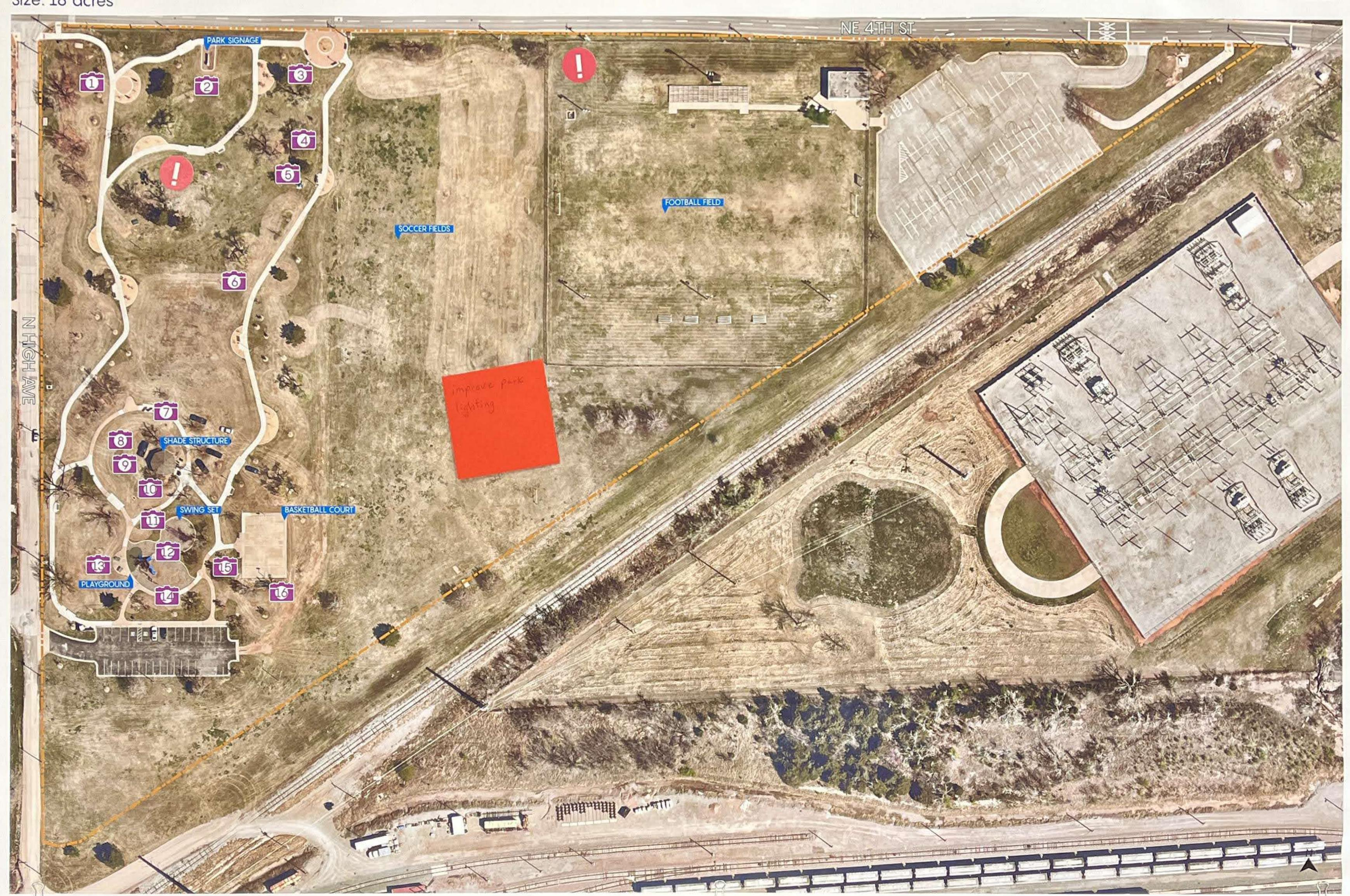
# BOOKER T. WASHINGTON PARK

Address: 200 N High Ave Type: Community Size: 18 acres



Kimley»Horn







# BOOKER T. WASHINGTON PARK

Address: 200 N High Ave Type: Community Size: 18 acres

## MAP54

Kimley»Horn



#### PROVIDE FEEDBACK

Let us know how we can improve your park! Place a sticker on the map to identify what area of the park you wish to see upgrades.

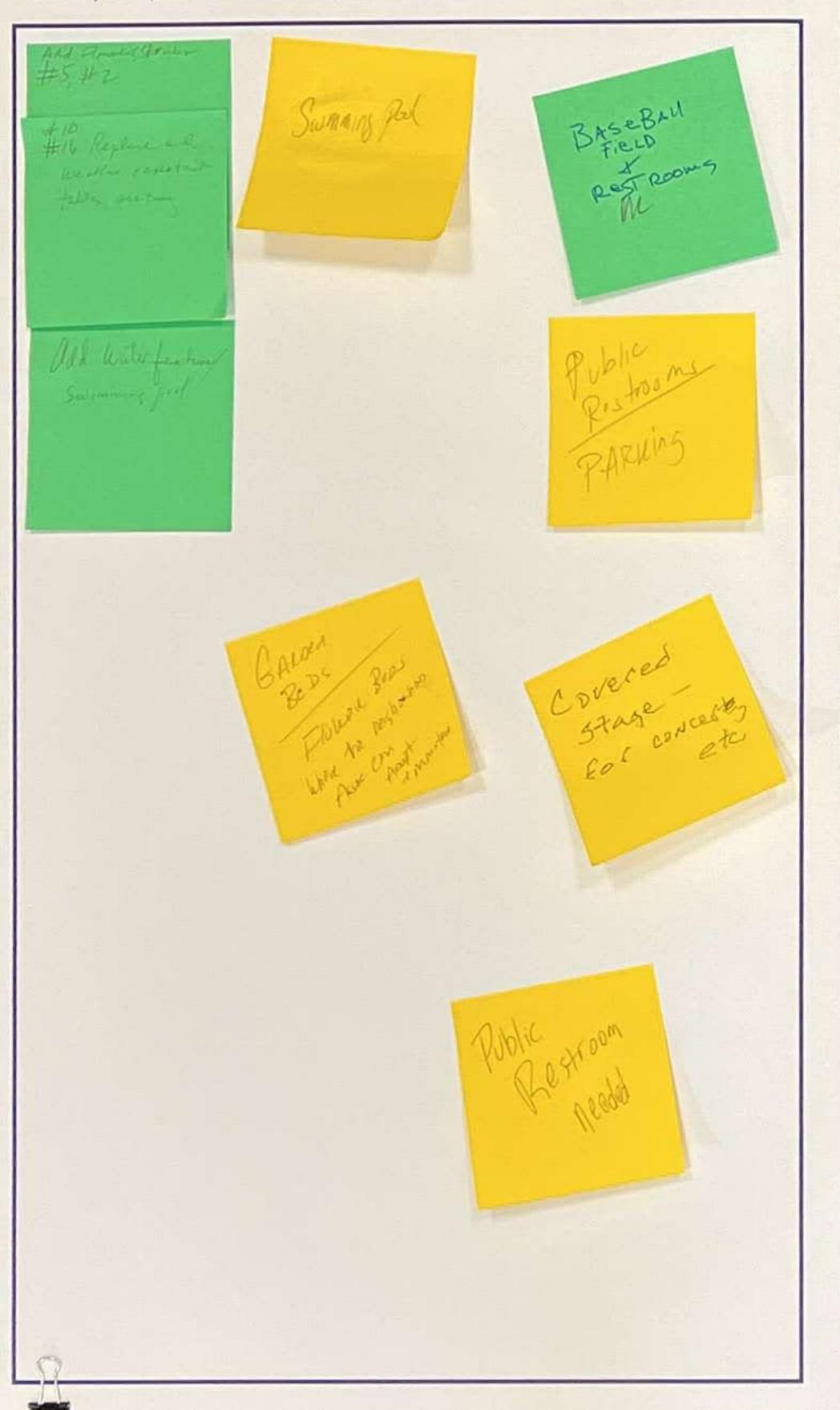








Use the provided sticky notes to add additional comments below about your park and what you would like to see improved.





#### PARK ASSESSMENT

AMENITY	QTY.	PRELIM. SCORE	PRELIM. GRADE	NOTES
BASKETBALL COURT	1	3	С	Striping is faded and nets are torn. Concrete pad has minor cracking throughout
BBQ GRILL	1	3	С	Grill has minor rusting.
BENCH	11	4	В	9 of 11 benches are in great condition. Other two benches are in poor condition, wood is deteriorating.
BLEACHERS	5	1	F	Bleachers do not meet safety requirements.
FOOTBALL FACILITY	1	2	D	Football field turf is in decent condition. Bleachers are aging and in poor condition.
PARKING LOT	2	2	D	Parking lots have potholes and major cracking throughout. Gate by parking lot is open where cars can drive in park; turf worn.
PICNIC TABLE	8	1	F	Picnic tables are in poor condition; wood is deteriorating and aging
PLAYGROUND	1	3	С	Playground is in decent condition; equipment is sun-faded.
PLAZA (PAVERS)	2	5	A	Pavers are in great condition.
SHADE STRUCTURE	1	2	D	Wood is fading on shade structure. Shingles are missing in areas on roof.
SIDEWALKS	N/A	4	В	Sidewalks are in great condition north of the playground. South of playground sidewalks have cracking throughout.

SIGNAGE (PARK ENTRY)	1	6	A	Signage is in great condition.
SOCCER FIELD	3	3	С	Soccer fields are in decent condition. Turf has some low spots that hold water and goals are aging.
SWING SET	1	3	С	Swing set is aging and platforms are rusting patches in

#### TREE INVENTORY

2018 Treekeeper data Trees per acre: 6.5 Caliper inches per acre: 70.1 Average Health: Fair



