2018-2023 PROGRESS IN CAPITOL HILL





Residential Units

Source: 2021 Oklahoma County Tax Assessor



45% Owner-Occupied **55%** Non Owner-Occupied

Source: 2021 Oklahoma County Tax Assessor



\$69,108 Average SF Residential Value

Source: 2021 Oklahoma County Tax Assessor



\$27,991 Median Household Income

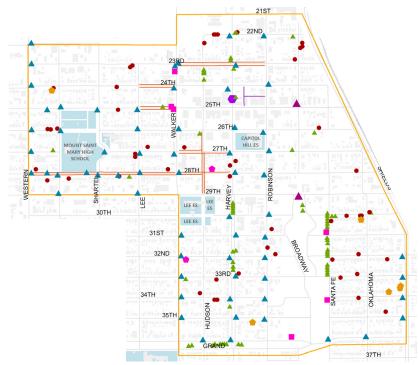
Source: 2020 ACS 5-Year Estimates



3,297 **Employees** within 1 mile radius

rce: Greater OKC Chamber of Commerce





SNI Neighborhood Projects

New Signage - 64

Neighborhood Projects - 6

Public Art - 2

Housing Rehab - 6

Safe and Tidy Program - 2

Hazardous Tree Removal - 51

Tree Planting - 65

New Plaza

New Alley

New Sidewalk

Mobile Pet Vaccination Clinic Personal and Neighborhood Safety Workshop Legacy of Love: Family Estate Planning Workshop

Tree and Landscape Workshop Housing and Legal Workshop

After School and Summer Programs

SNI Partner Projects

Rebuilding Together Projects - 12 Catholic Heart Work Camp Projects - 8 OKC Parks Oliver Park Tree Planting - 51 Monthly OKC Mobile Market

City Dollars \$2,482,825 \$84,802 Non-City Dollars, \$58,241 \$4,892,313 \$42,954 \$38,030 18-19 19-20 20-21 **Investment Dollars** July 2018 - June 2023 Source: City of OKC Permits & City of OKC Accounting

\$70.75 \$61.58 \$47.59 \$38.74 \$39.52 18-19 19-20 20-21 21-22 22-23

Avg Sales Price Per Sq Ft

Median List Price Per Sq Ft for OKC: \$168

21-22 22-23 **Average Home Sales Price** Median Sales Price for OKC: \$255,000 1161 1182 1111

> 20-21 **Crime Incidents**

18-19

19-20

Average for OKC: 48 Per Sq Mile





21-22

22-23

\$89,863

2018-2023 PROGRESS IN CAPITOL VIEW







Residential Units Source: 2021 Oklahoma County Tax Assessor



39% Owner-Occupied 61% Non Owner-Occupied

Source: 2021 Oklahoma County Tax Assessor



Average SF Residential

Source: 2021 Oklahoma County Tax Assessor



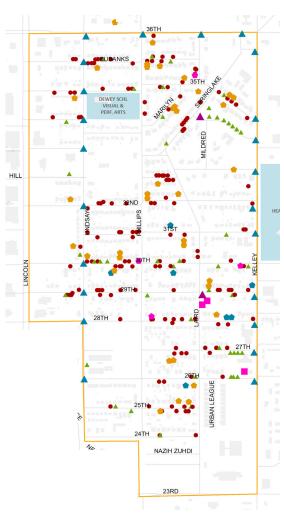
\$26,583 Median Household Income

Source: 2020 ACS 5-Year Estimates



11,685 Employees within

1 mile radius rce: Greater OKC Chamber of Commerce



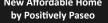
SNI Neighborhood Projects

- New Signage 23
- Neighborhood Projects 3
- SNI Grant: Public Art 2
- Housing Rehab 37
- New Affordable Housing 7
- Safe and Tidy Program 4
- Hazardous Tree Removal 162
- Tree Planting 47 Mobile Pet Vaccination Clinic Personal and Neighborhood Safety Workshop Legacy of Love: Family Estate Planning Workshop Tree and Landscape Workshop Housing and Legal Workshop After School and Summer Programs

SNI Partner Projects

Rebuilding Together Projects - 26 Catholic Heart Work Camp Projects - 7 Monthly OKC Mobile Market











Bicycle Repair Program by OKAN and Major Taylor Bicycle Club at Pitts Park



July 2018 - June 2023

Source: City of OKC Permits & City of OKC Accounting



Average Home Sales Price

Median Sales Price for OKC: \$255,000



Avg Sales Price Per Sq Ft

Median List Price Per Sq Ft for OKC: \$168



Crime Incidents

Average for OKC: 48 Per Sq Mile

2020-2023 PROGRESS IN METRO PARK







699Residential Units

Source: 2021 Oklahoma County Tax Assessor



44% Owner-Occupied **56%** Non Owner-Occupied

Source: 2021 Oklahoma County Tax Assessor



Average SF Residential

Source: 2021 Oklahoma County Tax Assessor



\$36,147 Median Household Income

Source: 2020 ACS 5-Year Estimates



11,821 Employees within 1 mile radius

Source: Greater OKC Chamber of Commerce

SNI Neighborhood Projects

- ▲ New Signage 1
- Neighborhood Projects 1
- Public Art Underway 1
- ▲ SNI Grant: Public Art 2
- Housing Rehab 6
- Safe and Tidy Program 2
- Hazardous Tree Removal 34
- ▲ Tree Planting 12

-New Sidewalk

Mobile Pet Vaccination Clinic
Personal and Neighborhood Safety Workshop
Legacy of Love: Family Estate Planning Workshop
Tree and Landscape Workshop
Housing and Legal Workshop
After School and Summer Programs

SNI Partner Projects

NACOK Volunteer Clean-Up Monthly OKC Mobile Market





